Page 1 of 3 Version 1.02 Release Date:2018.05.29

PenMount 9036CH Control Board Data Sheet

# PenMount 9036CH Touch Screen Control Board

## **RoHS compliance**

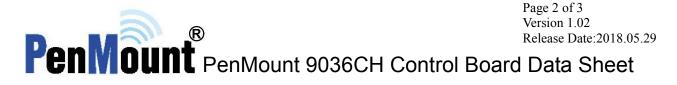
PenMount 9036CH control board is a powerful RS-232 touch screen control board to support 4-, 8-, or 5-wire touch screens by executing the same drivers as all PenMount series control board and ICs. PenMount 9036CH is good for all kinds of resistive touch screens, user could put PenMount 9036CH control board in different systems space and connected to system's serial interface. There are two connectors on board, one connector is for the power and RS-232 interface, power line is allowed to have 5V input, RS-232 interface cable has 9-pin D-sub connector, another is for 4, 8-wire or 5-wire different touch screens.

#### **Electrical Specifications:**

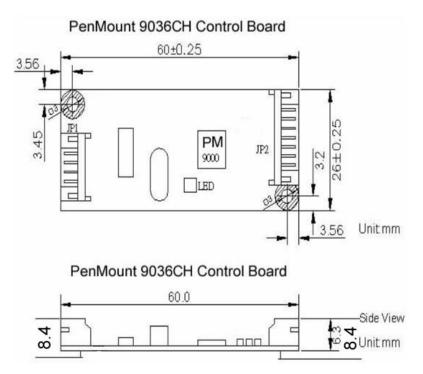
Touch Screen	For 4, 8-wire or 5-wire analog resistive type		
Interface	RS-232		
Baud Rate	19200 baud rate selection, N81		
Mode selection	PnP mode		
Resolution	2048x2048		
Resistance Range	50~1.3K ohm		
Electrostatic Discharge	Air Discharge 15KV		
(ESD)	Contact Discharge 8KV		
Power Input:	+5V DC		
Operating Temperature	-20°C ~ 70 °C		
Storage Temperature	-40 °C~ 85 °C		
Mechanical Size	60x26 mm, two 3φ screw holes		
Diagnostic	LED on board		
Power Consumption	Standby Mode : 16 mA ; Active Mode : 27.5 mA		
	( VCC=+5V, Top sheet Panel Resistance: 365 ohm ; Bottom		
	sheet Panel Resistance: 660 ohm )		
	Note. Actual current will be different by touch panel's resistance.		
MTBF	<b>30</b> ℃ 4456288 Hours		
	40°C 3260175 Hours		

#### **Driver Software**

DOS, Windows 3.1/ NT4.0/ 95/ 98/ Me/ 2000/ XP/ 2003/ 2008/ Vista/ 7, Linux (up to kernel 2.6), QNX 6.2/ 6.3.2/ 6.4.1/ 6.5, Windows CE 4.2/ 5.0/ 6.0 (for X86, Armv4, Armv4i platform); Solaris 10

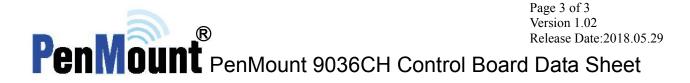


**Mechanical Size** : PM9036CH5 and PM9036CH8 are the same mechanical size.



**PM9036CH5** supports 5 wires touch panel, there's a 0 ohm resistance of R13 in the circuit-therefore we don't mount the component. There's a 0 ohm resistance of R12 in the circuit.





**PM9036CH8** supports 4/8 wires touch panel, there's a 0 ohm resistance of R12 in the circuittherefore we don't mount the component. There's a 0 ohm resistance of R13 in the circuit.



### **Connector Definition**

JP1 RS-232 Connector :

PIN 1	Ground	
PIN 2	Power Input	
PIN 3	RTS	
PIN 4	TXD	
PIN 5	RXD	
PIN 6	Ground	

JP2 Touch Screen Lines :

	PM9036CH8		PM9036CH5
	8-Wire	4-Wire	5-Wire
PIN1	Ground	Ground	Ground
PIN2	Top Excite	Тор	UL (Y)
PIN3	Bottom Excite	Bottom	UR (H)
PIN4	Left Excite	Left	LL (L)
PIN5	Right Excite	Right	LR (X)
PIN6	Top Sense		Sense (S)
PIN7	Bottom Sense		
PIN8	Left Sense		
PIN9	Right Sense		

The available PM9036CH control board :

- -- PM9036CH8 : for 4 \sigma 8 wire , RS232 Interface \sigma
- -- PM9036CH5 : for 5 wire , RS232 Interface 。